ZAIPHONE®

MULTI-TENANT ENTRY SECURITY SYSTEM GH Open Voice Audio & Video Series





• High Resolution Color Video Monitors for Added Security •



TENANT STATION

ENTRANCE

GH Multi-Tenant Entry Security System

Solutions for All Types of Residential & Commercial Buildings

In today's society, an increasing demand is placed on building security. An entry system must have certain criteria: it needs to match a tenant's lifestyle, must be reliable, simple to use, and economical to install. Aiphone's GH System meets all of these demands.




The GH System offers simple hands-free tenant stations, provides unparalleled reliability, and is backed by the best support in the industry. This system can accommodate up to 500 units, 16 entrance panels, and 4 security guard stations. Installation is quick and easy using no more than four wires, and the included programming software is intuitive to use.

When you use Aiphone, you're using products you can count on from a name you can trust.









The GH System offers several benefits over other traditional telephone-style entry systems. It's a direct connect system that does not require an outside phone line at the tenant location and will never incur additional phone company charges. This series improves security by requiring individuals to be at the tenant station to answer calls and grant access. In addition, the GH system offers security guard stations, open voice communication, and tenant monitoring of the entry.

TENANT STATION SECURITY GUARD STATION ENTRANCE STATION

TENANT STATION



• Select from five styles



GH-1KD Hands-free Color Monitor Tenant Station (*white*)



GH-1KDS Hands-free Color Monitor Tenant Station *(silver)*



GH-1MD Hands-free B&W Monitor Tenant Station (*white*)



GH-1AD Hands-free Audio Tenant Station (white)



GH-1KD with GH-HS Hands-free Color Monitor Tenant Station with Optional Handset *(white)*

• Up to 4 Units per Tenant

A maximum of 4 units per tenant allows calls from an entry to be answered from almost anywhere.



• Entrance Monitoring

Tenants can monitor the entry areas at any time. A call from any entry panel will have priority over tenant monitoring.

• Compact, Elegant & Durable

The hands-free color video and audio stations offer compact, elegant styling, which is backed by one of the best warranties in the industry.

O Handset Available

Optional handset is available for privacy (GH-1KD only)

Color Video Helps Identify Visitors

- Color video monitor adds more security to individual tenants
- Available with hands-free, full color video monitors
- Tenants can clearly identify visitors using the high resolution TFT monitors

• Other Features

- Push-to-talk Function
 For noisy environments, communication
 to the entry panel from the tenant can be
 push-to-talk instead of hands-free.
- External Signaling Device

A device*, such as a buzzer, a light, or a doorbell can be activated when the tenant station receives a call. *Requires GH-RY Relay and #238150 connector (not included).

Service Button

An open contact function* that can be used to turn on lights or call an elevator, etc. *Requires #238150 connector (not included). Not available with GH-1MD.

- Emergency Call to Security Guard Station A separate switch* can be used to trigger calls to the security guard station. *Use GFK-PS or any N/C switch.
- Automatic Door Release

The option to allow a tenant to automatically release the door lock when their unit is called. *Requires #238150 connector (not included). Not available when service button is used.

- Call Tone Off LED
 LED blinks while call
 tone is muted.
- Doorbell An optional doorbell can be connected at each tenant's door.

Installer-Friendly Terminal Block

- The terminal block can be removed from the station unit
- Makes installation easier and protects the station against theft during installation
- Available with GH-1KD, GH-1KDS, GH-1AD and GH-MK.









O 2 Styles to Choose From

An entry panel can be configured in two ways: Digital Name Scrolling or Direct-Select. Digital Name Scrolling entry panels

have a VFD* display for tenant names, 10-key pad for calling, and is an excellent solution for larger complexes. A Direct-Select entry panel can be configured to the exact number of tenants in a building and features a name card next to each button for identification. *Vacuum Fluorescent Display



Digital Name Scrolling

• Always Crystal Clear Color Video

A built-in white illumination LED automatically activates in low light and night time conditions to provide clear video images to the tenant stations.



O Convenient Tenant Search

The digital scrolling entry panel allows visitors to easily find tenants by name or unit number (directory



search by first letter is also available).

• Customizable Welcome Message

Tenants are able to enter their own welcome message. Up to 160 alphanumeric characters



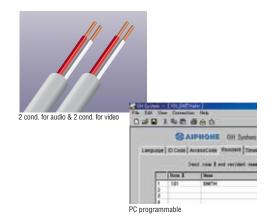
can be used to greet visitors and give instructions on the entry's VFD panel.

• Card Readers, Access Codes & Postal Lock

Up to 20 access codes are available to activate an electric door strike or magnetic lock. A module with an embedded HID[®] card reader is also available to allow tenants to use proximity cards for access into the building. The postal lock modules allow postal workers to gain entry access as well (GF-OP2, GF-OP3).

Easy Installation O Installation/Setup is Quick & Easy

- Simple wiring: 2 conductor for audio and 2 conductor for video
- Tenant data can be transferred from the first entrance panel to any additional entry panels and security guard stations
- GH-NS and GH-MK can be programmed via a PC
- All required software is included





SECURITY GUARD STATION



O Visitor Screening

All calls from entry panels can be routed through the security guard station(s). The security guard station can allow visitors to enter or transfer calls to the tenant(s).



• Caller ID with Call Back

All calls to the security guard station display the name of the party calling, and up to 20 missed calls can be stored. Callback from



the security guard/concierge is simply a matter of pressing the call button while a tenant's name is displayed.

• Full System Connectivity

The security guard station can place and receive calls from all entry panels, tenant stations, and any other security guard stations.

O Other Features

• Receives Emergency Call from Tenant Stations

A separate switch* at the tenant station activates calls at the security guard station. *Use GFK-PS or any N/C switch.

• Doorbell

An optional doorbell can be connected.

• Service Button

An open contact function* that can be used to turn on lights or call an elevator, etc. *Requires #238150 connector (not included). Not available with GH-1MD.

• External Signaling Device

A device* such as a buzzer, a light, or a doorbell can be activated when the security guard station receives a call. *Requires GH-RY Relay and #238150 connector (not included).

Wall & Desktop Installation





SYSTEM COMPONENTS

Entrance Station Direct-Select Call Button Digital Name Scrolling Zinc die-cast panel 6.0 000 100 12 -000 11 C 0 . **Audio Module Digital Name Scrolling Module Front Frames & Back Boxes** 2000 **GH-DP GH-DA** GF-NSP **GH-NS** LCD Directory Audio Panel Audio Module LCD Directory Panel Video Module GF-2F GF-3F **GF-nH** 2-Module 3-Module Rain Hood Front Frame Front Frame **GF-VP GF-10KP GH-VA** GH-10K Video Panel Video Module **Digital Keypad Panel Digital Keypad** Call Switch Module Options GF-2B GF-3B **GF-nHB** 2-Module 3-Module Hooded Box for 1 surface mounting Back Box Back Box GF-1P GF-2P **GF-AP GH-AD** Address Panel 1-Call Panel 2-Call Panel Address Module **GF-BP** GF-3P GF-4P Blank Panel 3-Call Panel 4-Call Panel GF-OP2 GF-OP3 GF-C 2-Frame 3-Frame 30" Internal Postal Lock Postal Lock Connector for **GH-SW GF-HID GF-HID-I** ProxPoint Plus[®] Embedded HID[®] Card Reader i-CLASS[™] Embedded HID[®] Card Reader expanded direct Module Module Call Switch select panels Module

Entrance Station Components

Nu	mber of Call Buttons	4	8	12	16	20	24	25-48	GH-NS & GF-10K
									0000 0000 0000 0000
(1)	GH-VA / GF-VP	1/1	1/1	1/1	1/1	1/1	1/1	F	1/1
(2)	GH-DA / GH-DP	1/1	1/1	1/1	1/1	1/1	1/1	For more	1/1
(3)	GH-SW / GF-4P	1/1	2/2	3/3	4 / 4	5/5	6/6	than 24 units,	—
(4)	GH-2F / GF-2B	_	2/2	-	-	_	_	Aiphone	2/2
(5)	GH-3F / GF-3B	1/1	_	2/2	2/2	3/3	3/3	recommends	_
(6)	GF-BP	_	—	—	—	1	1	using the Digtial	—
(0)	GH-AD / GF-AP	—	—	1/1	—	1/1	—	Name Scrolling	—
(7)	GH-NS / GF-NSP	_	_	—	—	_	_	Entry Panel	1/1
(T)	GH-10K / GF-10KP	—	—	—	—	_	—	Entry Fanor	1/1

(1) Video (2) Audio (3) Call Switch (4) 2-Module Front Frame (5) 3-Module Front Frame (6) Option (7) Digital Name Scroll

8 SYSTEM COMPONENTS

SYSTEM COMPONENTS

Tenant Station



GH-1KD Hands-free Color Monitor Tenant Station (white)



GH-1KDS Hands-free Color Monitor Tenant Station (silver)



GH-1MD Hands-free B&W Monitor Tenant Station (white)



GH-1AD Hands-free Audio Tenant Station (white)



GH-1KD with GH-HS Hands-free Color Monitor Tenant Station with Optional Handset (white)

Security Guard Station





GFW-S Desktop Stand for GH-MK

Entry Panel Kits



GHA-DES Audio, VFD Directory, and Digital Keypad Modules



GHV-DES Video, Audio, VFD Directory, and Digital Keypad Modules

Expanded Control Units



GH-BCX Expanded Audio Control Unit (mounting rail included)



GH-VBX Expanded Video Control Unit (mounting rail included)

Control Units



Audio Control Unit



Video Control Unit

Summinum.



GH-4Z 4-Tenant Video Control Unit

Power Supplies, Options & Accessories





Power Supply, 220-240V AC



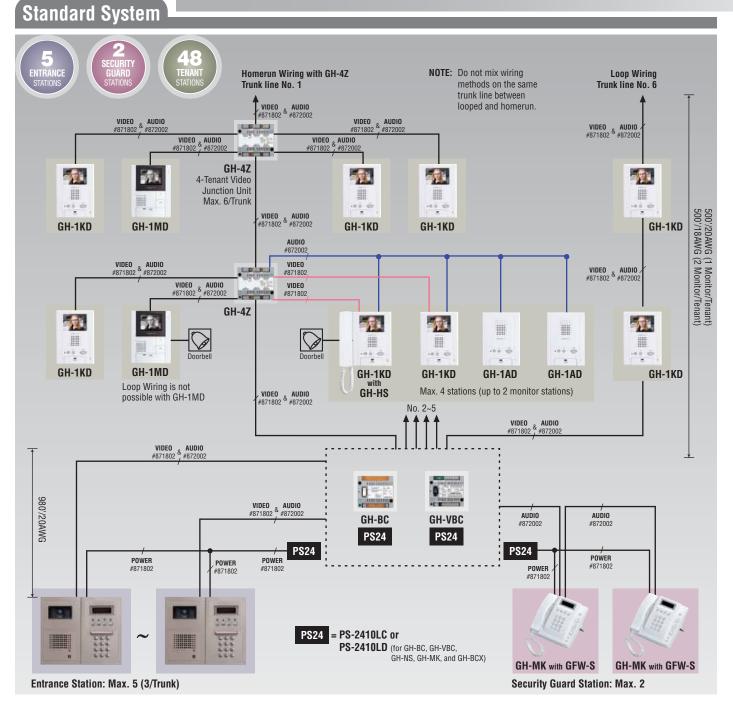




W-DIN11 DIN Mounting Rail for GH control units



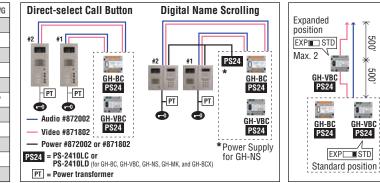
SYSTEM CONFIGURATION



Wiring Distance

	22 AWG	20 AWG	18 AWG
GH-BC to Distribution point		16'	—
Distribution point to Entrance Station	—	980'	_
Distribution point to GH-MK		980'	_
Distribution point to farthest GH-1AD (Audio line)	_	980'	_
GH-VBC to farthest Monitor (Video line) 1 Monitor/Tenant	330'	500'	—
GH-VBC to farthest Monitor (Video line) 2 Monitors/Tenant	165'	330'	500'
GH-VBC (STD) to GH-VBC (EXP)	330'	500'	—
GH-BC/VBC to each Power Supply	—	16'	16'
GH-NS to Power Supply	—	980'	980'
GH-MK to Power Supply	_	980'	980'
Total cumulated wiring per audio trunk line (max. 4)		8,200'	—

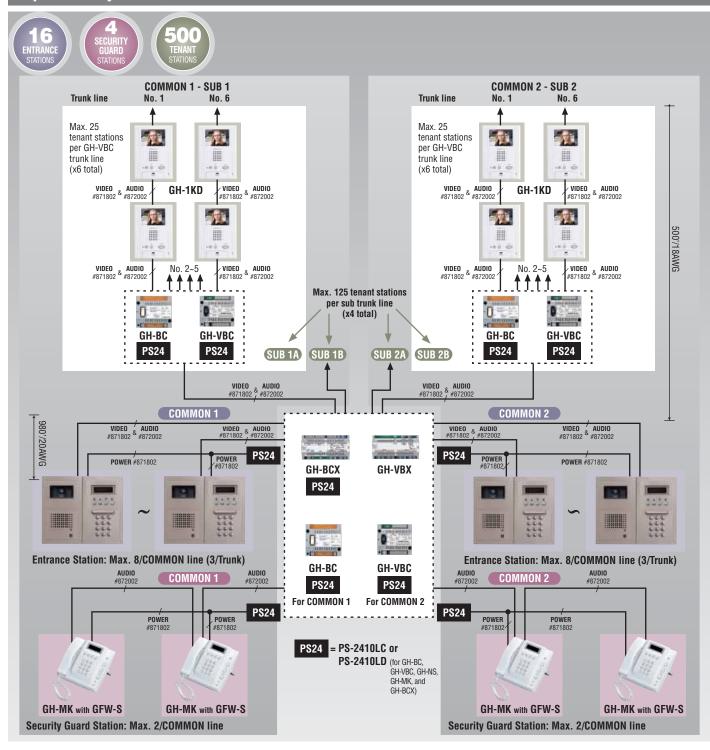
Entrance Station



10 SYSTEM CONFIGURATION

SYSTEM CONFIGURATION

Expanded System

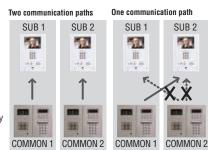


Wiring Distance

	22 AWG	20 AWG	18 AWG
GH-BCX to GH-BC	-	16'	Ι
GH-VBX to GH-VBC	-	16'	I
GH-BCX or GH-VBX to Entrance Station	500'	980'	
GH-BCX to farthest GH-1AD (Audio line)	-	980'	_
GH-VBX to farthest Monitor (Video line) 1 Monitor/Tenant	330'	500'	-
GH-VBC to farthest Monitor (Video line) 2 Monitors/Tenant	165'	330'	500'
Cumulated total per COMMON trunk (max. 2)	-	8,200'	
Cumulated total per SUB trunk (max. 4)	-	8,200'	-

Communication (talk and video) paths:

Communication paths on GH-BCX and GH-VBX are identified as "COMMON 1" and "COMMON 2". Each related COMMON-SUB trunk has its own communication path that can be used within itself for communication between Entrance and Tenant. Crossover to the other trunk is possible, but this will occupy both talk and video paths on both sub trunks. Security guard or concierge communication also occupies the entire system.

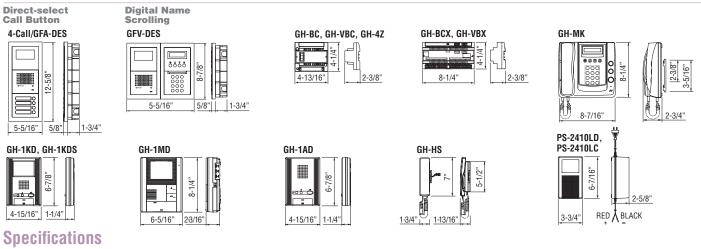


SYSTEM CONFIGURATION

GH Series Vs. GF Series

	GH Series	GF Series
Total Tenant Stations	500 tenant stations	250 tenant stations
Number of Tenant Stations within a Residence	Up to 4 stations (up to 2 monitors)	Up to 2 stations
Total Entrance Stations	16 stations	5 stations
Total Security Guard Stations	4 stations	2 stations
Wiring Distance (Entrance Station to GH-VBC)	980 feet	330 feet
Talk & Video Path	Single channel, non-open	Single channel, handset
Video Monitor	GH-1KD & GH-1KDS: 3.5 inch color LCD GH-1MD: 4 inch B&W CRT	4 inch B&W CRT
Type of Communication	Hands-free, voice-actuated (via Optional Handset) or push-to-talk communication	Full-duplex with handset
Back Light for GH-NS & GH-MK	Vacuum Fluorescent Display	LCD with LED backlight
Visitor Screening	Available	Not available
Monitoring Entrance	Available from Tenant Station	Not available
Caller ID with Call Back	Available, stored up to 20 calls	Not available
Additional Call Signaling Device at Tenant Station	Available with GH-RY Relay	Not available
Link Programming	Program single entrance station or security guard station and transfer data to others	Program each entrance station & security guard station individually
Save Link Information to PC	Available - upload & download with Tenant information	Not available
Programmable Room No. Displayed on GH-NS & GH-MK	From 1 to 6 digits, alpha-numeric	3 or 4 digit, numeric only

Unit Dimensions



Power Supply	24V DC - Use PS-2410LC or PS-2410LD (for GH-BC, GH-VBC, GH-NS, GH-MK and GH-BCX)
Current Consumption	GH-BC: 0.9 A GH-VBC: 0.9 A GH-NS: 0.13 A GH-MK: 0.18 A GH-BCX: 0.35 A
Call Tone	There are three different types of call tones: from entrance station, security guard station, and doorbell
Talk & Video Path	Single channel, non-open
Communication	Hands-free, voice-actuated communication (via Optional Handset) or push-to-talk communication
Door Release	Connecting terminals: between ELM - ELC (N/O) and ELB - ELC (N/C) Specifications: less than 4A (resistance load), 24V AC/DC, dry closure contact
Wiring	Two conductor cables (Aiphone #872002 for audio and Aiphone #871802 for video)
Type of Cables	Pair cable (solid wire - not stranded), polyethylene insulated, low cap, diameter 20AWG-18AWG

Back Box Dimensions

